hsmai POWER-UP

EDUCATION & NETWORKING EVENT



meet share learn unwind







INDONESIA MARKET PERFORMANCE & OUTLOOK TRENDS



BALI

POWER-UP

EDUCATION & NETWORKING

For Commercial Hoteliers





MATTHEW FAULL SVP IT & E-Commerce

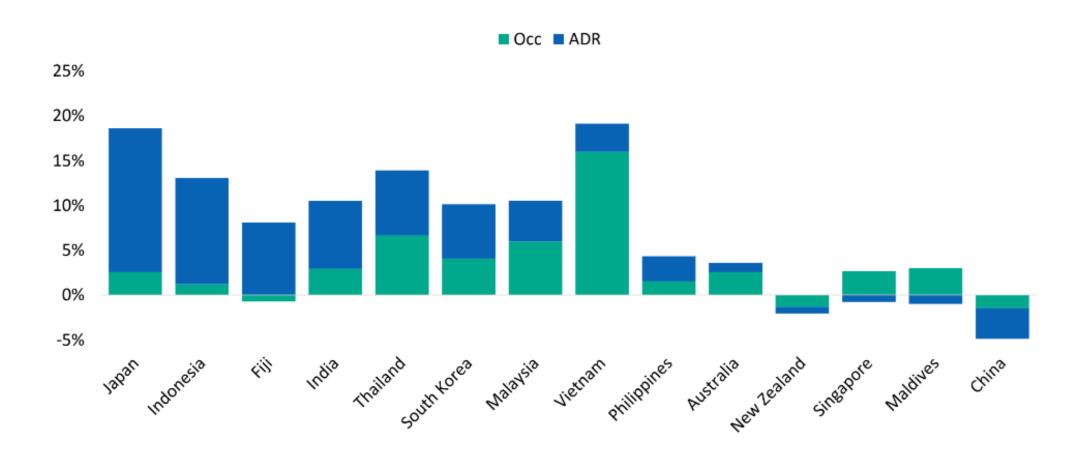
Swiss-Belhotel International



Occupancy Growth of Indonesia vs ASEAN

Indonesia ranked highly for growth these past 12 months

APAC Countries, Occ % & ADR % change to prior year, YE 2024



Are We Back to Pre-Covid Levels?

YES YES. That happened last year for pretty much everywhere in Indonesia.

We don't need to talk about COVID anymore.

Its History. Gone Gone Gone

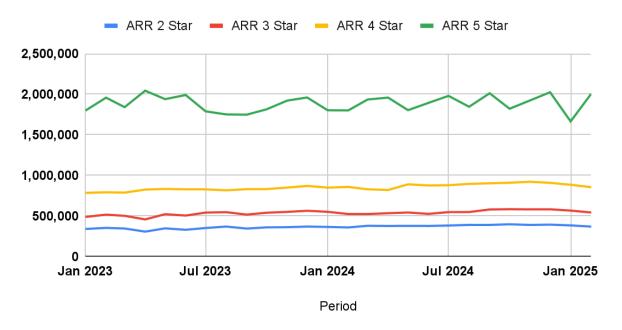


APAC Countries, Occ % & ADR % changer to 2019, YE 2024



Jakarta Hotels

ARR Jakarta



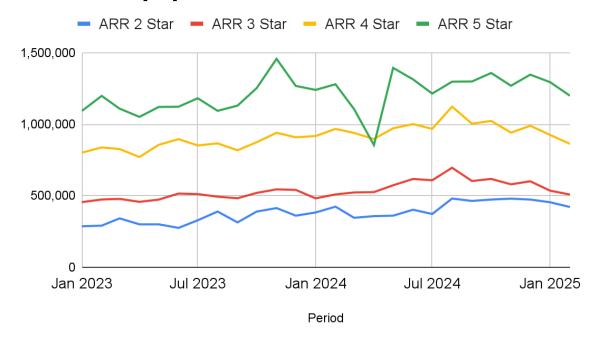
Jakarta Hotel Occupancy



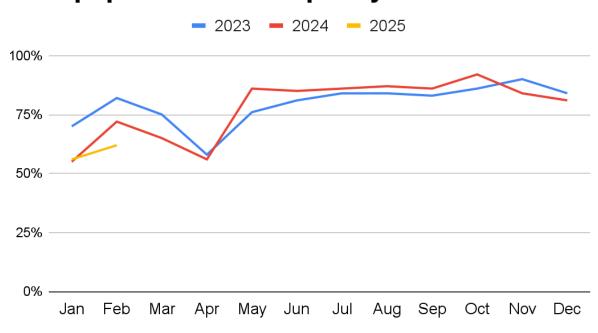
Indonesia Market Performance & Outlook Trends 2025

Balikpapan Hotels

ARR Balikpapan



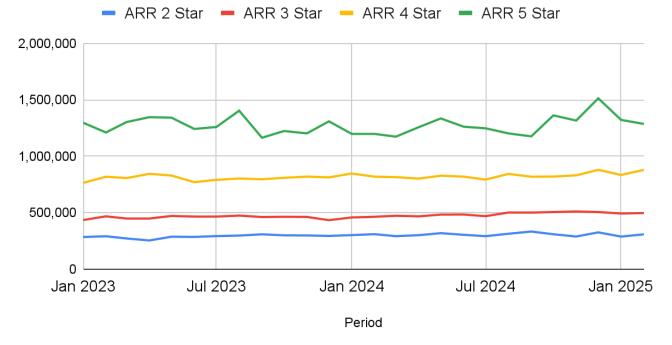
Balikpapan Hotel Occupancy



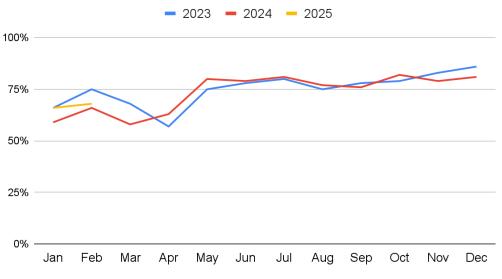
Indonesia Market Performance & Outlook Trends 2025

Surabaya Hotels

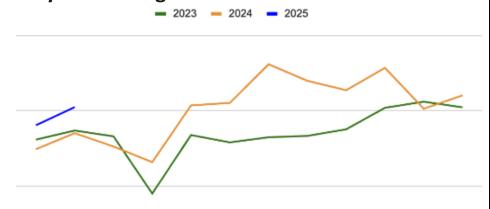
ARR Surabaya



Surabaya Hotel Occupancy

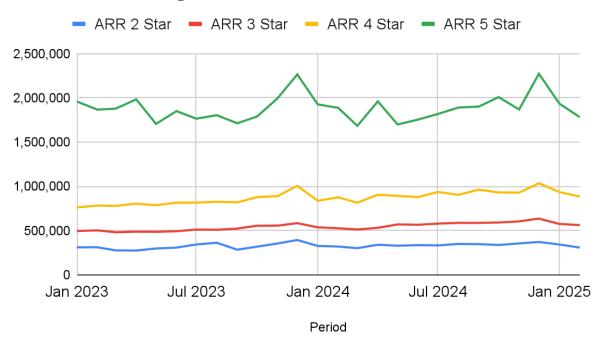


Surabaya Room Nights

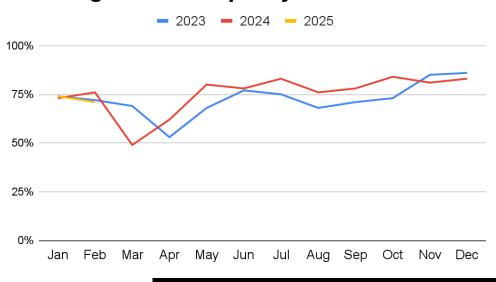


Bandung Hotels

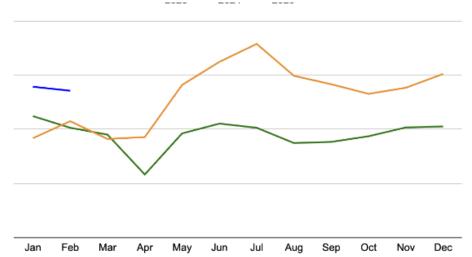
ARR Bandung



Bandung Hotel Occupancy

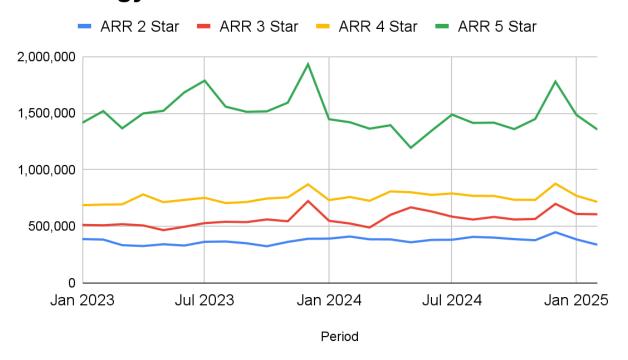


Bandung Room Nights

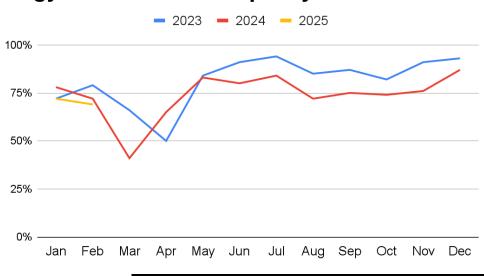


Yogyakarta Hotels

ARR Yogyakarta



Yogyakarta Hotel Occupancy

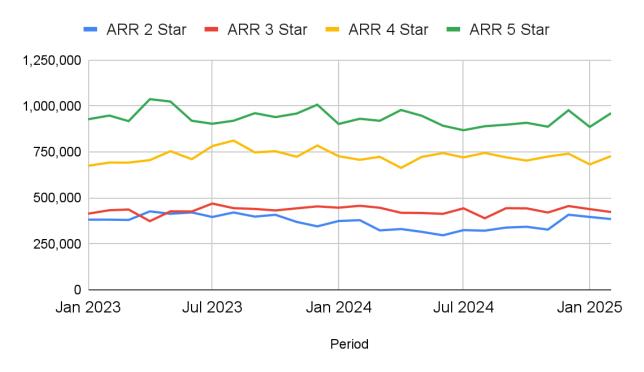




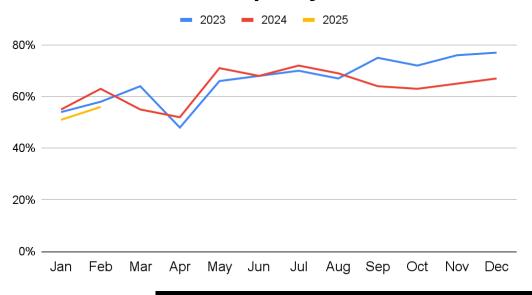


Makassar Hotels

ARR Makassar



Makassar Hotel Occupancy



Makassar Room Nights

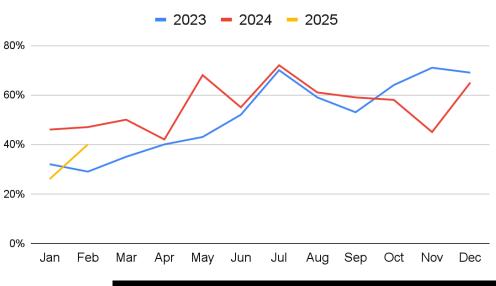


Jayapura Hotels

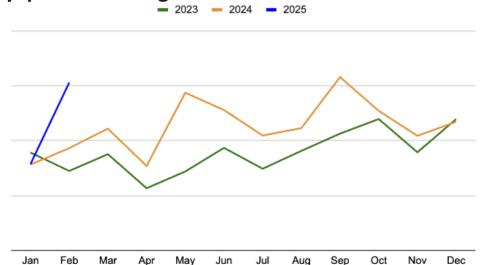
ARR Jayapura



Jayapura Hotel Occupancy

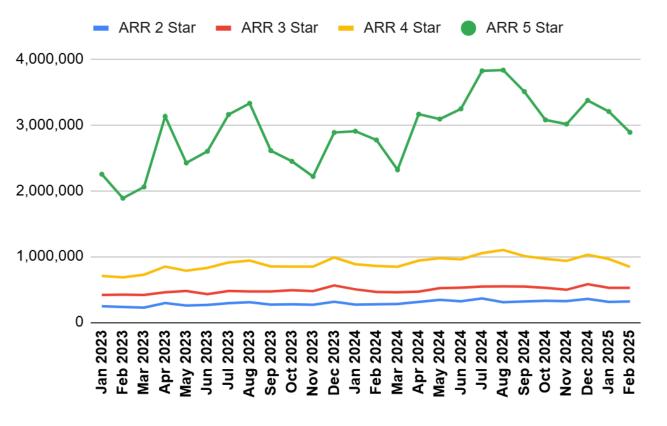




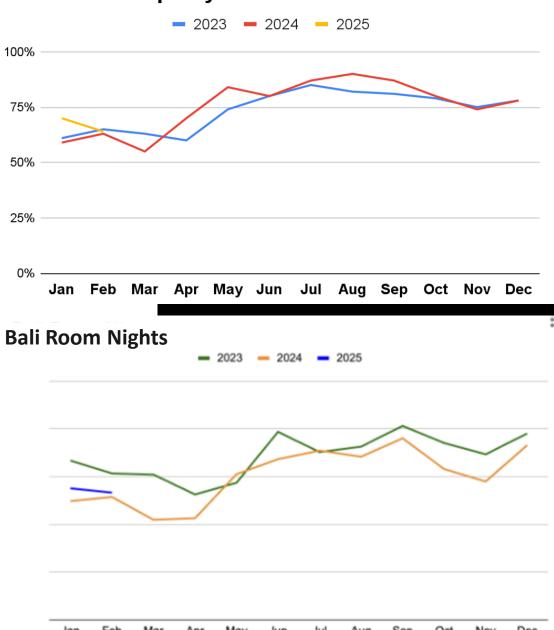


Bali Hotels

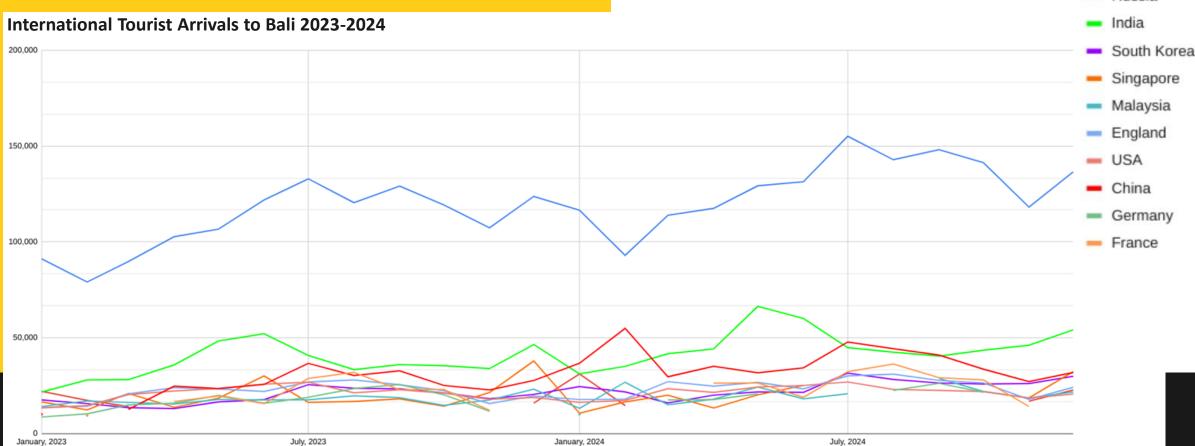
ARR Bali



Bali Hotel Occupancy



Bali Tourists - What's going on?

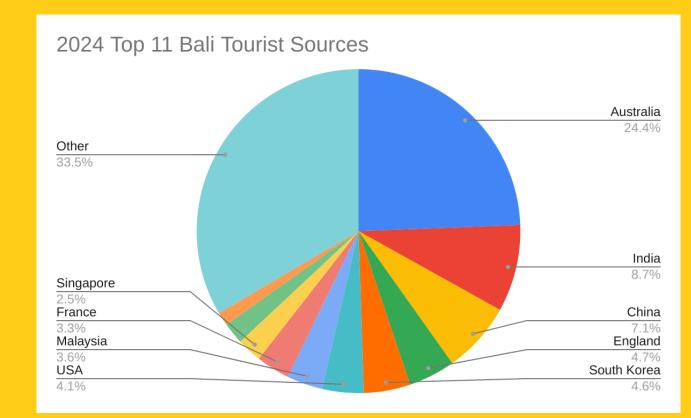


Australia

Russia

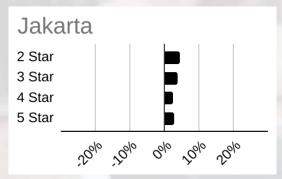
Ranking	Country	2023	2024	Growth
1	Australia	1,324,410	1,544,022	16.58%
2	India	440,415	550,318	24.95%
3	China	272,216	448,429	64.73%
4	England	256,359	295,313	15.20%
5	South Korea	226,789	294,019	29.64%
6	USA	248,983	261,843	5.17%
7	Malaysia	210,112	227,634	8.34%
8	France	180,526	211,834	17.34%
9	Singapore	237,365	157,039	-33.84%
10	Germany	185,821	136,602	-26.49%
11	Russia	69,581	85,468	22.83%
	Other	1,615,723	2,118,137	
	Total	5,268,300	6,330,658	20.17%

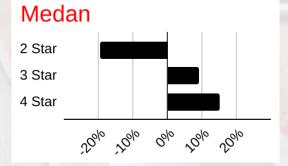
Bali Tourists - What's going on?

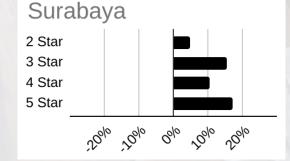


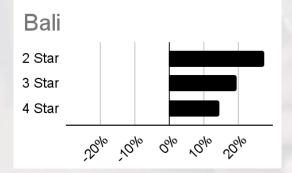
Indonesia Outlook for 2025

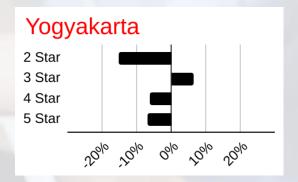
- The graphs show the year on year revpar increase for January and February 2025 vs 2024
- In general 2025 is NOT looking as good as expected.
- Yogyakarta, Makassar and Balikpapan don't look great.
 Jayapura looks very disappointing
- In general the 4 and 5 stars seem to be performing better.
- Our internal numbers for forward bookings for April onwards looking better than last year for FIT for the same time period (Finally getting more advance bookings in Indonesia!!)

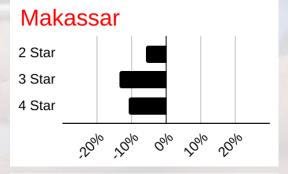


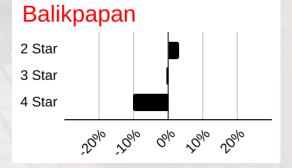


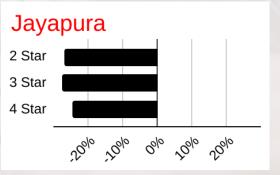








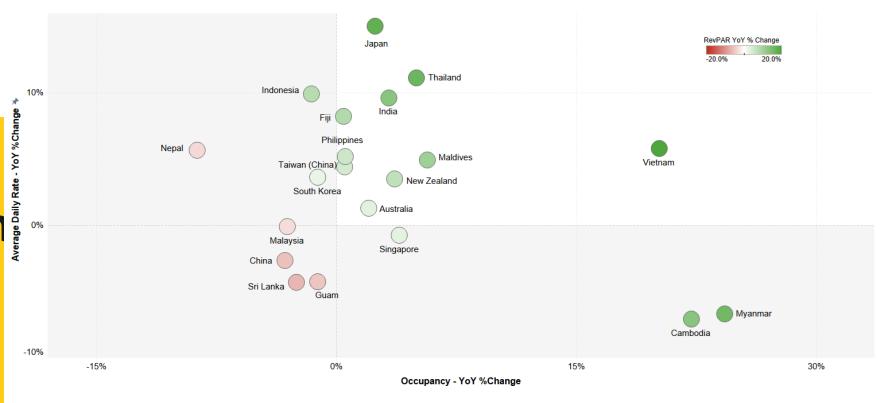




RevPAR YoY % Change by Country

December 2024

What's Going on with Indonesia Hotels Now?





Room revenue numbers don't show the whole story of the impact, as there is significant MICE/
Banqueting revenue associated with this segment that is not being generated.

From our internal numbers, what they say in the press is correct. Hotel revenue numbers are impacted 5%-30% by this (If alternative business sources are not found). Especially in the tertiary cities.



hsmai POWER-UP

EDUCATION & NETWORKING EVENT



meet share learn unwind





